

Investor Presentation November 2006

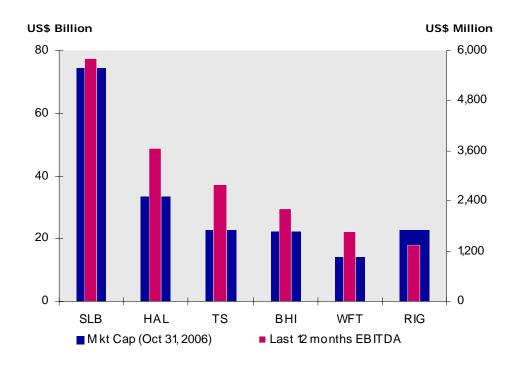


This presentation contains "forward-looking statements." Forward-looking statements are based on management's current views and assumptions and involve known and unknown risks that could cause actual results, performance or events to differ materially from those expressed or implied by those statements. These statements include information regarding management strategy, investment plans, development and growth of the seamless steel pipe and oil and gas industries, trends and other prospective data, including trends regarding the development of raw material costs and the levels of investment in oil and gas drilling worldwide and general economic conditions in the countries where Tenaris operates and sells its products and services. We do not undertake to update any forward-looking statement to reflect events or circumstances after the date of this document or to reflect the occurrence of unanticipated events.

A key player in the global energy industry



- Leading global manufacturer of tubular products and services used in the drilling and production of oil and gas, for process and power plant and specialized industrial and automotive applications
- Leading supplier of large diameter welded pipes for oil and gas pipelines in South America
- Revenues of US\$7.6 billion LTM, with 21,500 employees worldwide
- European-domiciled company with operations worldwide



Global operations



Integrated business model

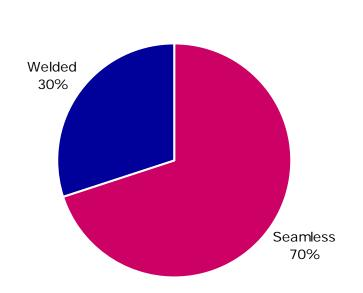
- Focus on sales of high value products direct to end-user customer base
- Global industrial system producing comprehensive range of products to a single quality standard
- Global R&D network
- Global supply chain management integrating tubular supply chain from the mill to the well
- Efficient, low-cost operations with 50 years of management know-how

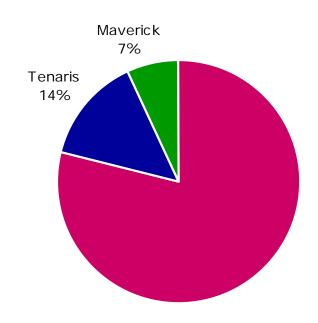




Leading market position

Worldwide OCTG Market (2005) 11 million tons

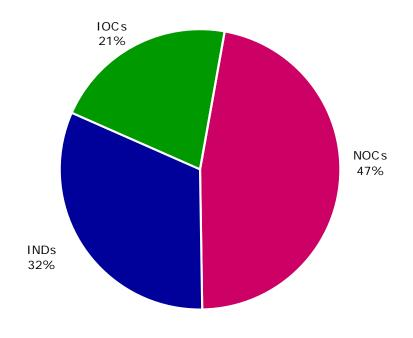




Serving the entire industry



OCTG customers 9M 2006



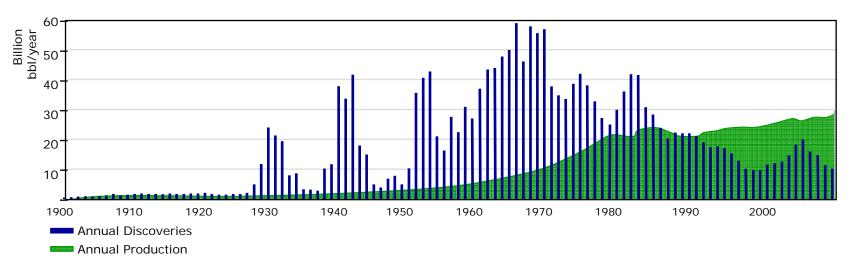
Our main customers include:

- Aramco
- Chevron
- ConocoPhillips
- ENI-AGIP
- PDVSA
- Pemex
- Petrobras
- Repsol-YPF
- Schlumberger
- Shell
- Total

Demand for OCTG depends on oil and gas drilling activity



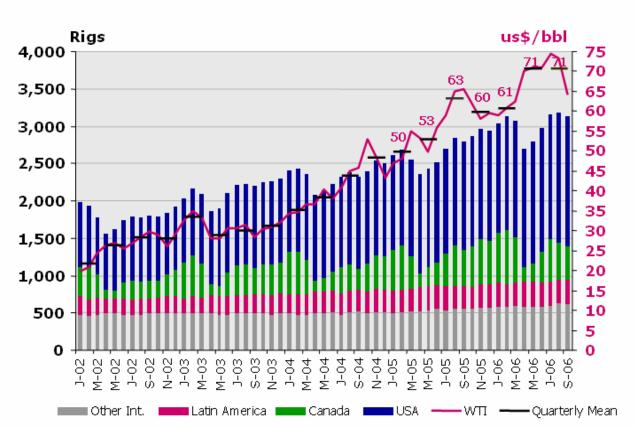
- Sustained growth in global demand for oil and gas
- Supply constraints led by accelerating depletion of mature fields, lack of discoveries of substantial new reserves and increasingly restricted access of the majors to probable and possible reserves
- Increased drilling activity both in mature fields and in technologically challenging projects constrained by availability of rigs and new equipment



Source: BP Statistics 2004

Rig count evolution

2002 - 2006 Rig Count / WTI Evolution



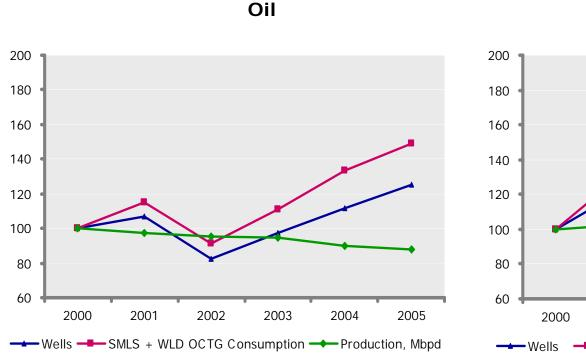
RIG COUNT: (1)	111Q05	111Q06
USA:	1,428	1,719
Canada:	497	494
Latin America:	⁽²⁾ 311	327
Other Intl.: (3)	544	614
TOTAL:	2,780	3,154

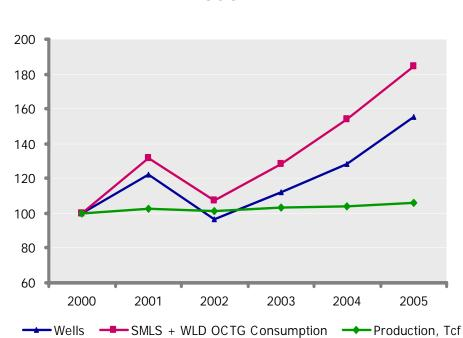
- (1) Average Quarterly Values
- (2) Mexico included
- (3) Iran and Sudan not included





USA onshore – all basins





Gas

Source: Company data

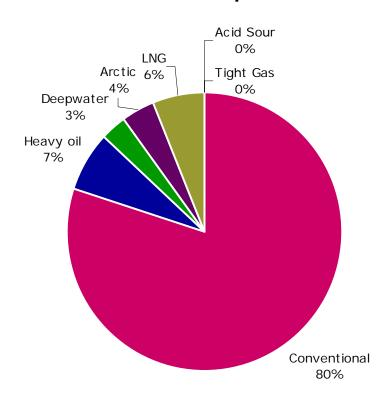
Reserve development to be in complex operating environments

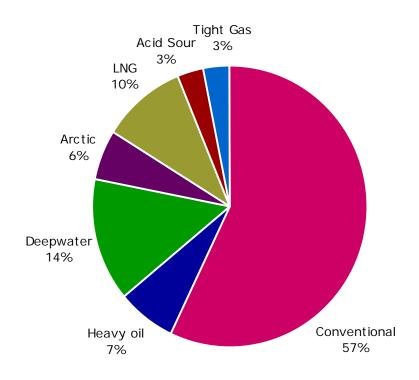


Production trend towards non-conventional sources

2003 Oil & Gas production

2010 Oil & Gas production

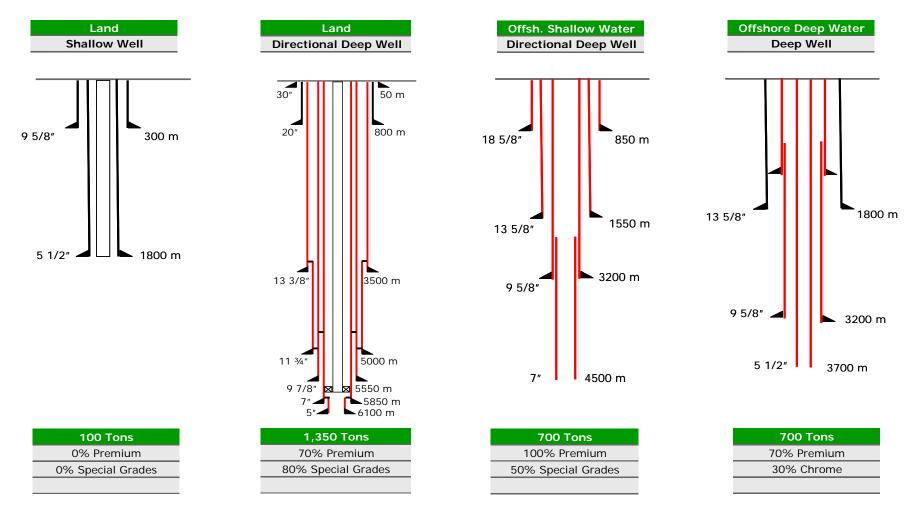




Source: ExxonMobil

Well complexity drives demand for premium products





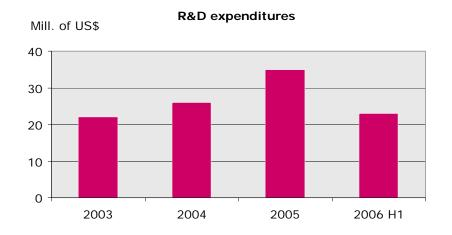
Source: Company data

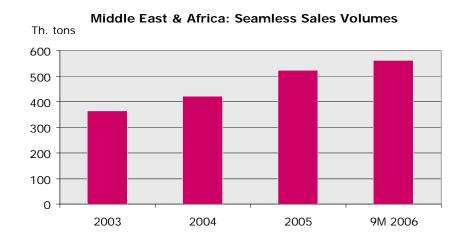
Note: Strings with Premium Connections in RED

Consolidating market position and investing for growth



- US\$350 million investment program to increase high-end seamless capacity
- Customer take-up of TenarisBlue® connections increasing
- Premium threading facility in Qingdao to consolidate position in Chinese market
- Russia sales to Gazprom and Lukoil
- TenarisUniversity oversee employee training and knowledge management activities





Acquisition of Maverick



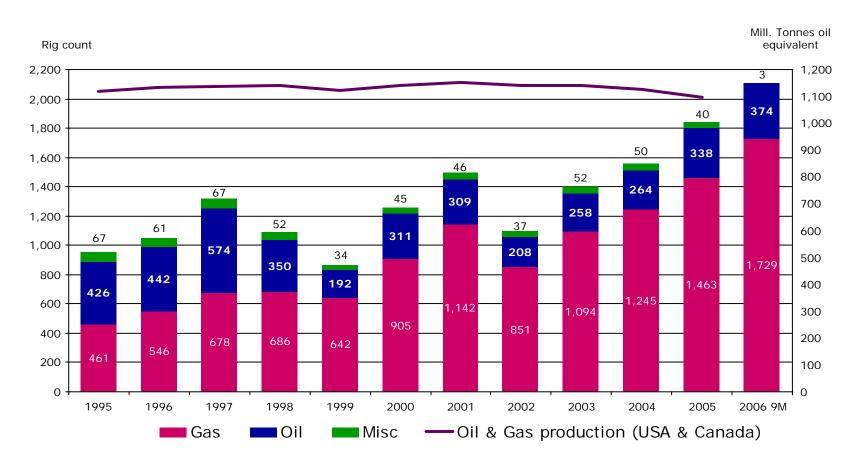
Complementary market position

- Gain substantial access to United States and leading position in North American market commensurate with our global position
- Product offering in North America will cover a wide range of applications from onshore shallow wells to complex deepwater applications
- Position in Colombia complements our position in Venezuela
- Expand high-end product range to include coiled tubing and umbilicals
- 2005 revenues US\$1.8 billion with 82% from energy products

Drilling activity in USA and Canada growing



But oil and gas production is declining

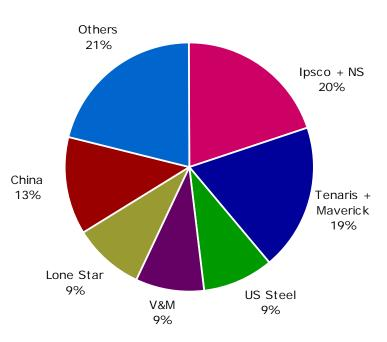


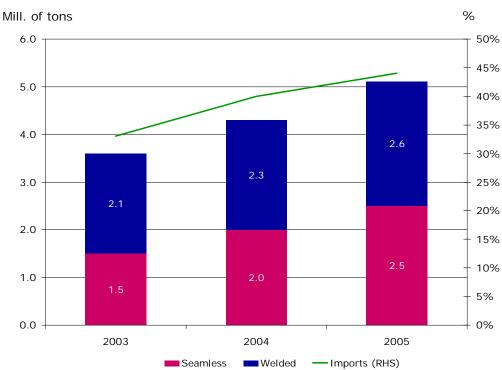
Source: Baker Hughes and BP statistics

OCTG market in USA & Canada



Market share 2006 Jan-Aug





Operating results

Millions of US\$	2003	2004	2005	9M 2006
Net Sales	3,180	4,136	6,736	5,668
Seamless	2,376	3,273	5,124	4,657
Welded	351	348	845	363
Energy	333	418	526	404
Others	120	97	241	244
EBITDA ¹	602	899	2,163	2,156
EBITDA margin	19%	22%	32%	38%
Net income ³	210 ²	785 ²	1,278	1,371
Net income margin	7%	19%	19%	24%

⁽¹⁾ EBITDA = Operating income plus depreciation and amortization taken before non-recurring losses and provisions relating to BHP Billiton lawsuit and non-recurring gains relating to Fintecna arbitration award

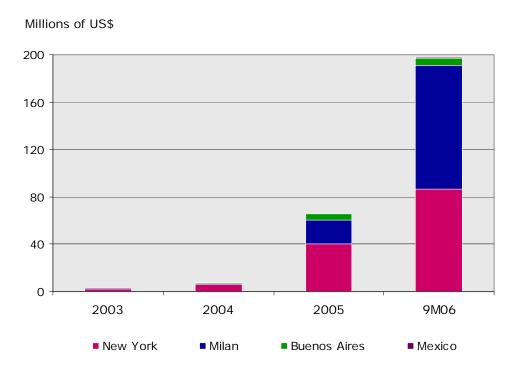
^{(2) 2003} results were affected by non-recurring losses of \$75 million from BHP lawsuit. 2004 results were affected by non-recurring gains of \$258 million (\$123 million – arbitration award from Fintecna, \$135 million - equity income gain from Sidor)

⁽³⁾ Attributable to Shareholders

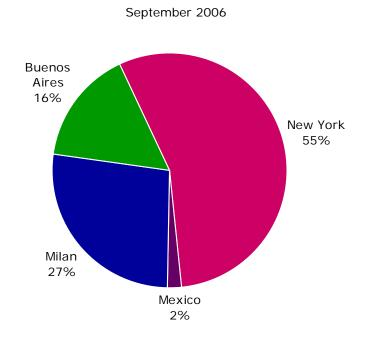
Liquidity of shares has increased



Average daily trading




Free float shares by market



Summary

- A leading global player in the oilfield services and equipment sector
- Well positioned to benefit from increased drilling activity and well complexity
- Integrated business model and leading market position
- Strong financial performance with solid growth prospects
- Good share liquidity based on New York and Milan listings





Tubular Technologies. Innovative Services.