Investor Presentation



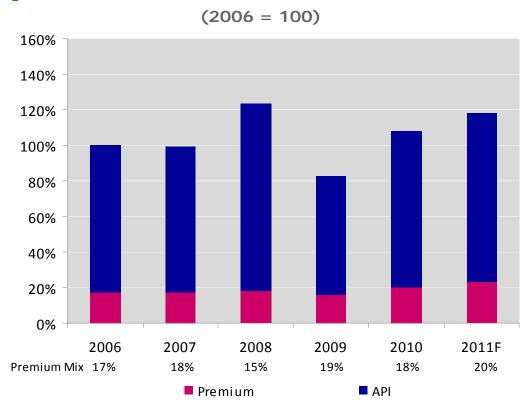


This presentation contains "forward-looking statements." Forward-looking statements are based on management's current views and assumptions and involve known and unknown risks that could cause actual results, performance or events to differ materially from those expressed or implied by those statements. These statements include information regarding management strategy, investment plans, development and growth of the steel pipe and oil and gas industries, trends and other prospective data, including trends regarding the development of raw material costs and the levels of investment in oil and gas drilling worldwide and general economic conditions in the countries where Tenaris operates and sells its products and services. We do not undertake to update any forward-looking statement to reflect events or circumstances after the date of this document or to reflect the occurrence of unanticipated events.

Except where otherwise stated, the data presented herein is based on Tenaris analysis and estimates.

OCTG demand has recovered strongly





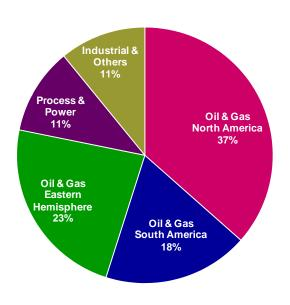
- Demand in 2010 rose 30% with the most significant increases in the USA, Canada and Russia
- 2008 levels of API OCTG demand were inflated by stock build ups
- We expect demand for premium products to grow at a faster rate than for API products

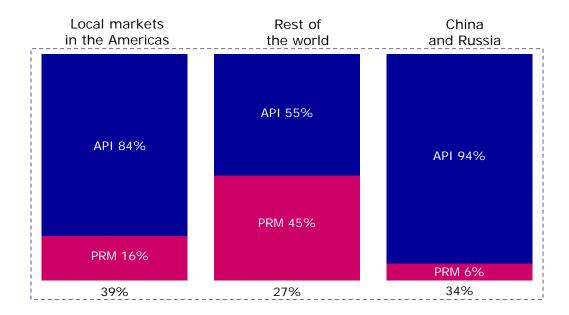
Leading global player with oil and gas focus



Sales breakdown 2010 US\$7.7 billion

Worldwide OCTG market





Reinforce industry leadership



- Industrial re-alignment to extend product range, improve efficiency and reduce costs and environmental impact
- Accelerate development and deployment of new product and process technologies
- Strengthen regional service and local content deployment worldwide to support customers and capture new markets

New rolling mill in Mexico

Small diameter seamless pipe: OD up to 7"

Annual production capacity: 450 th tons

Project completed on schedule: Started in September 2008

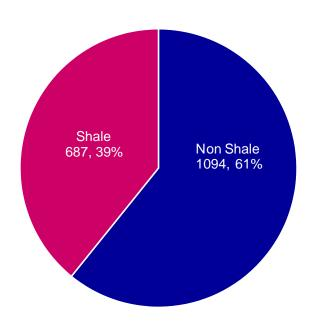
completion in November 2010

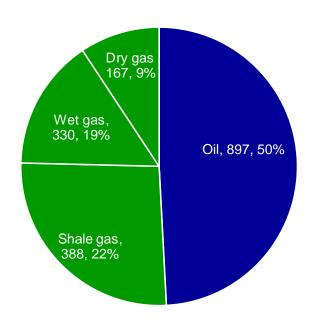
Total capex within budget: ~US\$ 800 million



North America: growth concentrated on oil, liquids and shales gas

US Rig Count detail*





- In 2010, our US OCTG sales grew 130% vs. 2009
- In Canada growth in activity is also concentrated in oil, including thermal projects and shales gas

^{*} Source: Company analysis based on Baker Hughes rig count April 11, 2011 (excluding thermal rigs).

Premium connections for shales and thermal wells



TenarisHydril – for all applications supported by global threading and repair shop network, field service engineers and extensive testing and development facilities

Shales

Operational requirements:

- Bending
- High compression
- Torque
- Fatigue



Wedge 563™



Tenaris XP™



Wedge 521™

Thermal wells

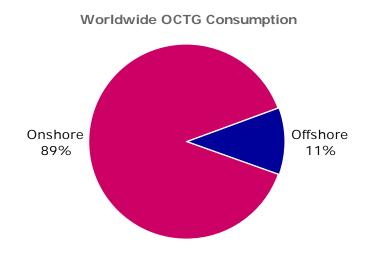
Operational requirements:

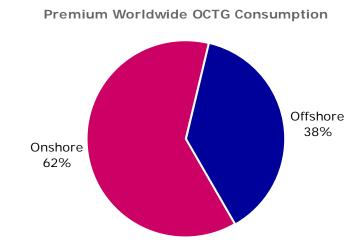
- High temperatures
- Combined torque, compression, and cyclical loading conditions



Blue™ Thermal Liner

Offshore drilling: higher standards will increase scope for differentiation





- 69% of the OCTG used in offshore drilling is premium
- Macondo well disaster has increased the focus on quality, reliability and the environment

Premium connections for deepwater and arctic wells



Dopeless® connections to improve operational efficiency and reduce environmental impact of oil and gas drilling operations

Sour service and chrome grades for corrosive environments

Deep water

Operational requirements:

- Collapse pressures
- Tension
- · Maximum sealability



Wedge 523™



Blue™ Near Flush



 HW^{TM}

Arctic

Operational requirements:

- Environmental concerns
- Extreme temperatures



Wedge 513™



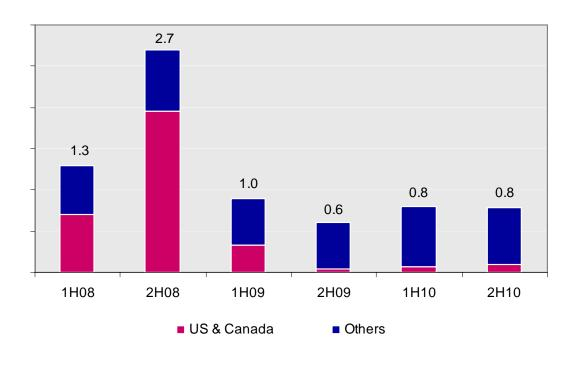
Blue™ Dopeless®

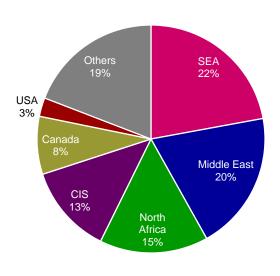
Competitive environment



China OCTG Exports (Mill Tn)

China OCTG Exports 2010

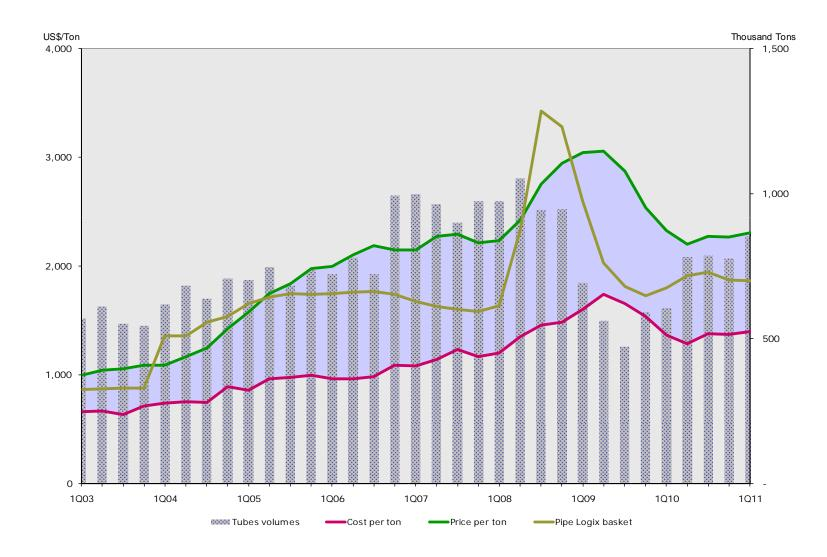




- Trade actions constrain Chinese OCTG exports
- Capacity increases worldwide, mainly by producers of standard products

Margin of Tubes segment





Operating and financial results



Millions of US\$ (except ratios and per ADS amounts)	2006	2007	2008	2009	2010
Net Sales	7,559	9,874	11,988	8,149	7,712
Tubes	6,734	8,433	10,010	6,671	6,676
Projects	454	876	1,271	986	429
Others	372	565	707	492	606
Operating income	2,742	2,917	3,126	1,814	1,574
EBITDA	2,989	3,401	4,044	2,318	2,013
EBITDA margin	40%	34%	34%	28%	26%
LBH BA Margin	4070	3470	3470	2070	2070
Net income (to equity holders)	1,945	1,924	2,125	1,162	1,127
Earnings per ADS	3.30	3.26	3.60	1.97	1.91
Cash flow from operations	1,811	2,021	1,465	3,064	871
·	·	·	·	,	
Natadalah / /acala	2.005	2.072	1 202	((7/)	(07.1)
Net debt / (cash)	2,095	2,970	1,392	(676)	(276)
Net debt / EBITDA	0.70	0.87	0.34	-	-

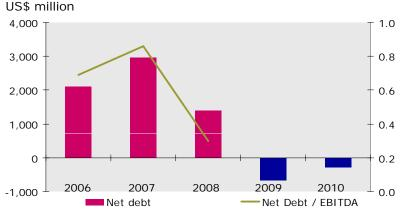
Investor Presentation	Tenaris	May 2011	12
-----------------------	---------	----------	----

Well placed in a changing and competitive world

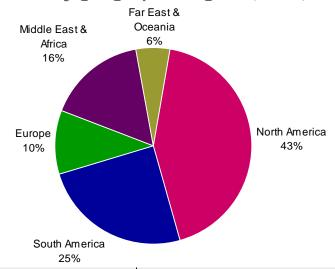


- Financial strength: positive net cash position, good cash flow and higher margins than competitors
- Expanding local presence and service in major markets worldwide
- Leader in supplying solutions for the growing market in complex tubular applications
- Cost-competitive industrial system
- Highly trained and diverse human resources base
- QHSE: leading industry standards in performance and compliance

Financial position



Sales by geographic region (2010)





Tubular Technologies. Innovative Services.