Investor Presentation



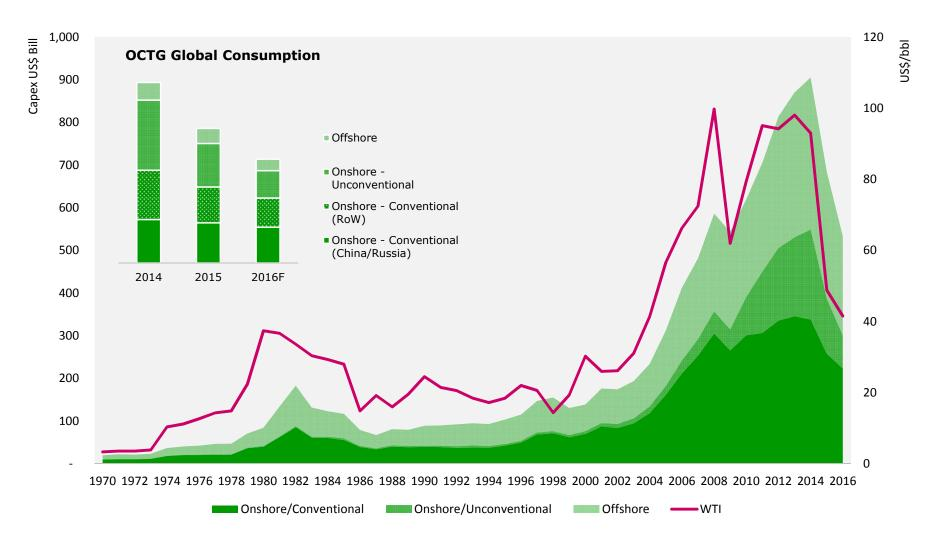
Disclaimer

This presentation contains "forward-looking statements." Forward-looking statements are based on management's current views and assumptions and involve known and unknown risks that could cause actual results, performance or events to differ materially from those expressed or implied by those statements. These statements include information regarding management strategy, investment plans, development and growth of the steel pipe and oil and gas industries, trends and other prospective data, including trends regarding the development of raw material costs and the levels of investment in oil and gas drilling worldwide and general economic conditions in the countries where Tenaris operates and sells its products and services. We do not undertake to update any forward-looking statement to reflect events or circumstances after the date of this document or to reflect the occurrence of unanticipated events.

Except where otherwise stated, the data presented herein is based on Tenaris analysis and estimates.

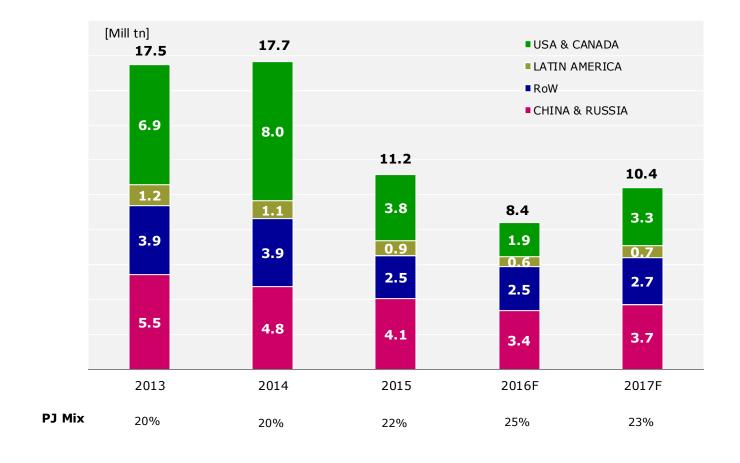
Market Overview





Source: Rystad + Bloomberg + TS estimates

OCTG Demand

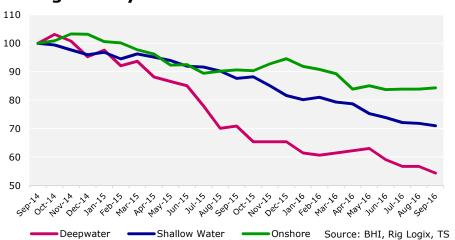


Source: TS estimates

Strengthening Position in EH

In the most resilient markets

Rig Activity Evolution





Supporting Aramco's plans to double gas production by 2026 and encourage local industrial development



Rig Direct[™] for Chevron's shallow water operations

Strengthening Position in EH

Capturing new projects

2016 YTD EH FIDs

Project	Capex [U\$S bn]
Tengiz Exp (CVX). Kazakhstan	37
Zohr (ENI). Egypt	14
Tangguh Ph2 (BP). Indonesia	8
KG-DWN 98/2 (ONGC). India	5
Greater Enfield (Woodside). Australia	2
Atoll (BP). Egypt	1
Dvalin (DEA). Norway	1

Source: Wood Mackenzie, TS



Supporting expansion with Dopeless® premium threading facility



Fast track development of major deepwater gas resource 150 Km from shore

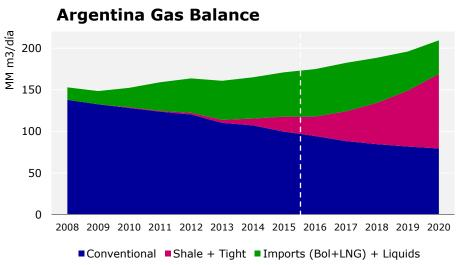


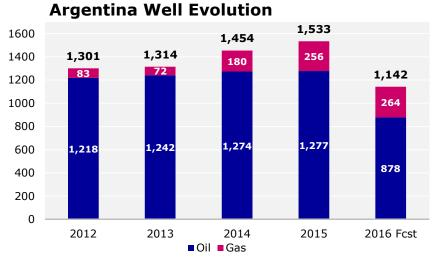
BP TANGGUH

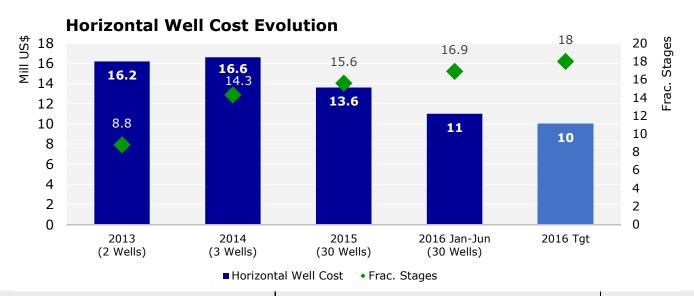
Supporting expansion with local industrial content and chrome and carbon materials

Argentina and Vaca Muerta









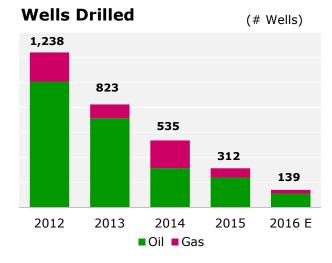
Mexico and Energy Reform



Pemex key figures		2013	2014	2015	2016	2017**
Oil Production	MBD	2,522	2,429	2,262	2,144*	1,925
Gas Production	MMCFTD	6,370	6,532	6,442	5,881*	5,048
CAPEX E&P	BILL US\$	25	24	17	11	9

^{* 2}Q 2016

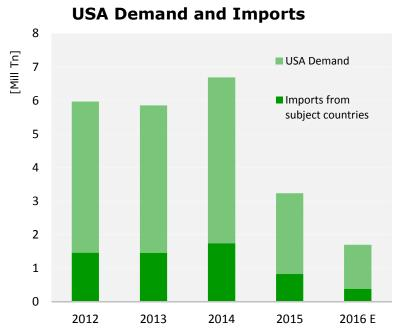


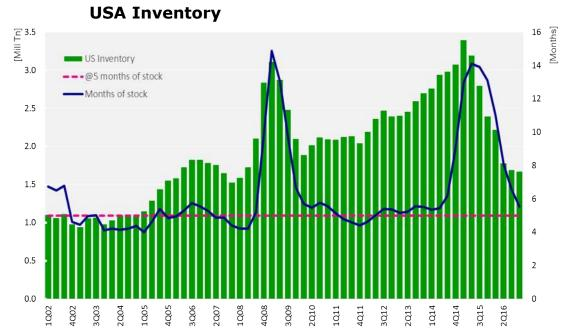


^{**} Preliminary budget under revision by Mexican Congress.

North America

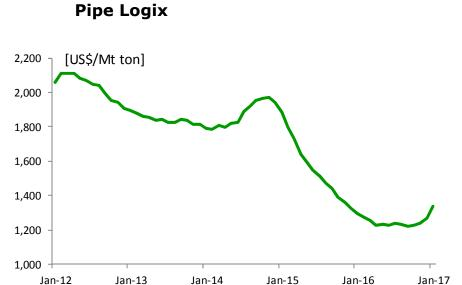




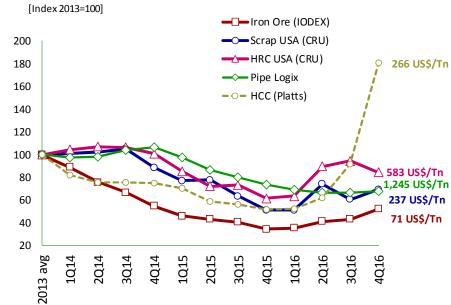


North America





Costs Evolution



Rig Direct™

Integrated solution that addresses costs, quality, operational efficiency and sustainability



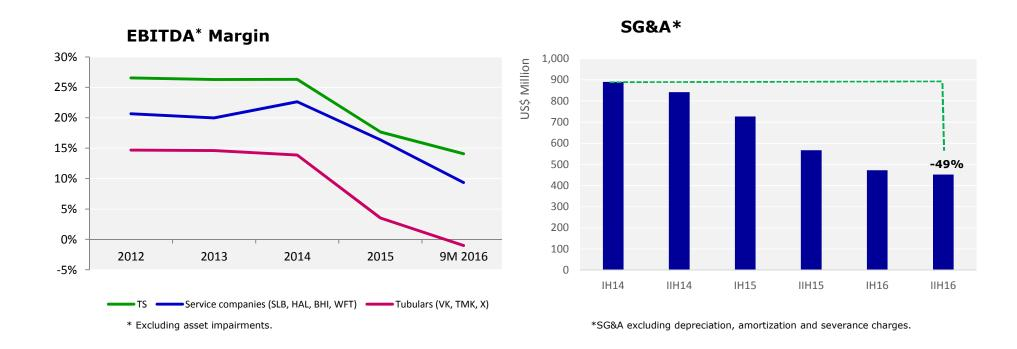
- Product optimization and standardization
- Inventory/working capital reduction
- Operational cost savings and process simplification
- Shorter and more flexible supply chain
- Consistent QHSE management system certified to the highest standards (ISO 9001, OHSAS 18001, ISO 14001)
- Supported by infrastructure investments (Bay City, Midland, Freeport, PipeTracer™)

Financial Performance

Millions of US\$ (except ratios and per ADS amounts)	2012	2013	2014	2015	2016
Net Sales	10,648	10,424	10,141	6,903	4,294
Operating income (loss)	2,344	2,176	1,881	166	(59)
EBITDA	2,856	2,780	2,696	1,219	598
EBITDA margin	27%	27%	27%	18%	14%
Net income (loss) of owners of the parent	1,699	1,551	1,159	(80)	55
Earnings per ADS	2.88	2.63	1.96	(0.14)	0.09
Cash flow from operations	1,856	2,377	2,044	2,215	864
	074	(244)	(4.055)	(1.0.10)	(4.444)
Net debt / (cash)	271	(911)	(1,257)	(1,849)	(1,441)
Dividend	508	508	531	531	484
Dividend yield	2.2%	2.0%	2.1%	3.3%	2.3%

Financial Performance



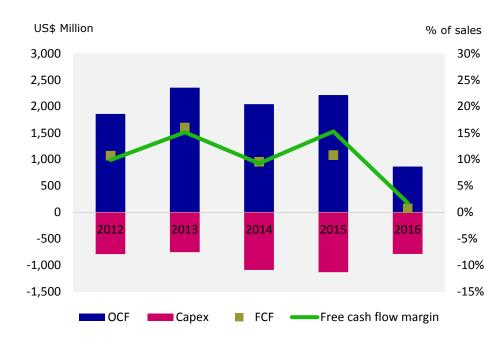


- Leveraging flexibility of global industrial system
- Focus on improving industrial efficiency and procurement
- Adapting fixed cost structure to market conditions

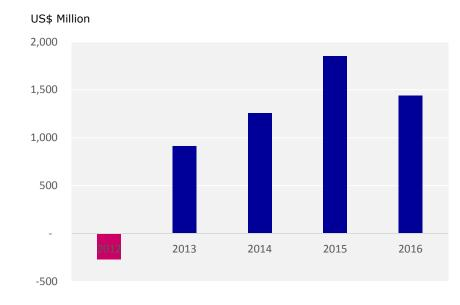
Focus on Cash



Cash Flow



Net Financial Position



Closing Remarks



- Market conditions are improving: the recovery in oil and gas investment will be gradual and led by North American shales
- Tenaris is uniquely positioned to take advantage in all regions and segments poised for growth
- Rig Direct[™] is a game changer for the efficiency, capital discipline and time to market of the oil and gas industry
- Tenaris is leveraging its strengths in product technology, supply chain efficiency and global reach
- Tenaris has maintained a solid balance sheet and good financial performance even at the bottom of the downturn



Tubular Technologies. Innovative Services.