

Investor Presentation August 2008

#### **Disclaimer**

This presentation contains "forward-looking statements." Forward-looking statements are based on management's current views and assumptions and involve known and unknown risks that could cause actual results, performance or events to differ materially from those expressed or implied by those statements. These statements include information regarding management strategy, investment plans, development and growth of the seamless steel pipe and oil and gas industries, trends and other prospective data, including trends regarding the development of raw material costs and the levels of investment in oil and gas drilling worldwide and general economic conditions in the countries where Tenaris operates and sells its products and services. We do not undertake to update any forward-looking statement to reflect events or circumstances after the date of this document or to reflect the occurrence of unanticipated events.

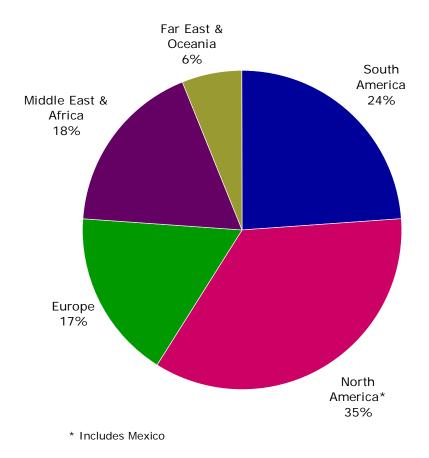




3

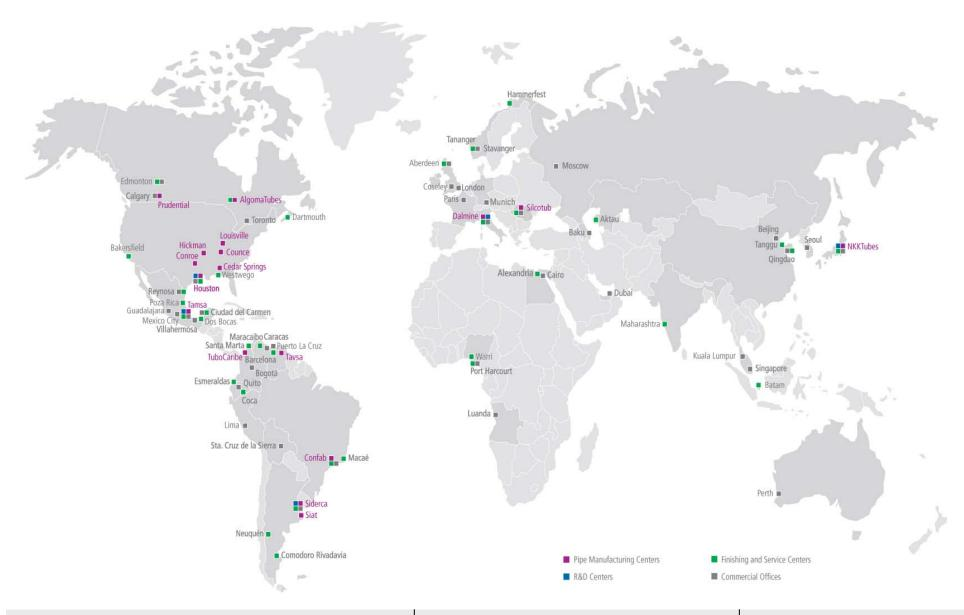
- Annual manufacturing capacity of six million tons of steel pipes
  - 3.4 million tons of seamless pipes
  - 1.9 million tons of welded pipes
  - 850 K tons of welded pipes for pipeline projects
- Manufacturing facilities in 15 countries
- R&D centers in four countries
- Service and distribution network in more than 25 countries
- 23,500 employees

#### Net Sales 6M08



## With unmatched global footprint





# TenarisHydril: a new world of premium connections



- Deepwater
- Deep directional
- Sour gas
- Thermal
- Arctic
- Horizontal and extended reach
- Drilling with casing

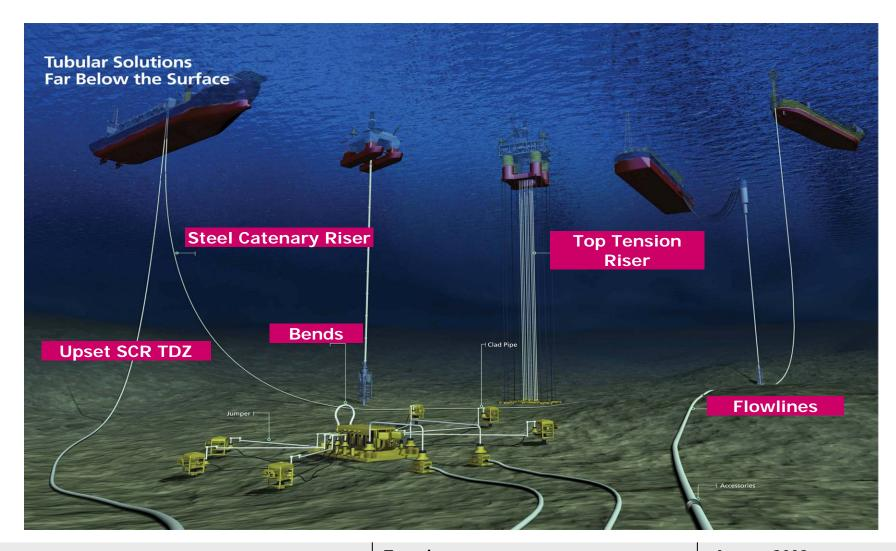






Wedge 523™

# Advanced deepwater line pipe technologies



## Managing the supply chain from the mill to the well



• String design

Inventory and pipe management

Just-in-time delivery to the rig

Accessories procurement

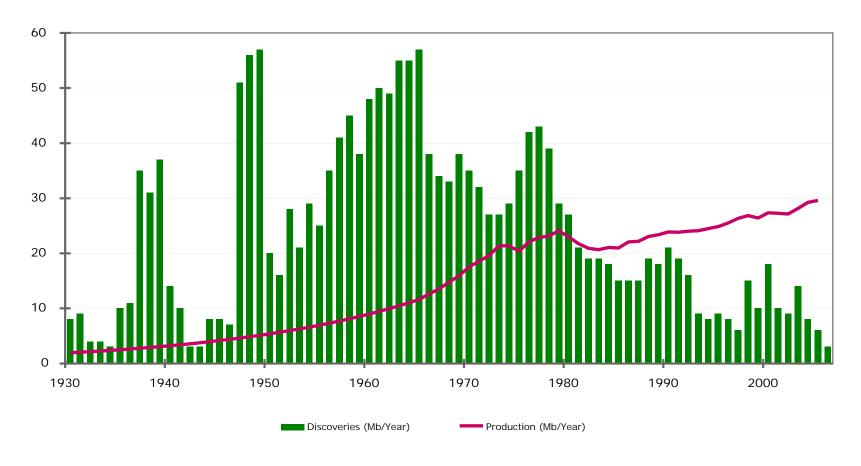
Tubular running assistance





# Oil demand growing but limited discoveries



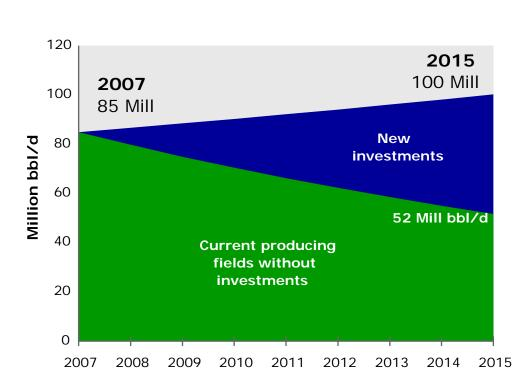


Source: BP Statistics and Wood Mackenzie

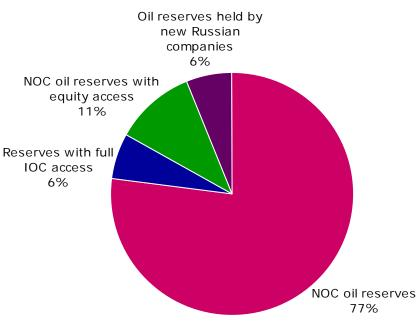
# Natural decline rates and access complicate efforts to meet demand



World oil demand and production



### Access to world's proven oil reserves

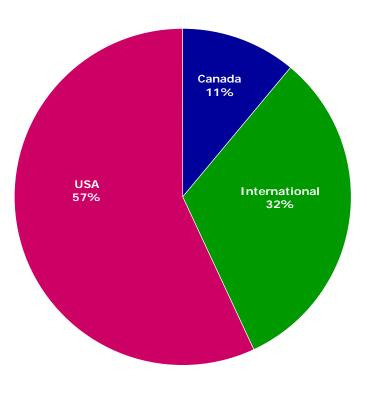


Source: Estimates based on IEA Source: PFC Energy

## **Drilling activity**



### 2007 rigs by area



Total rigs 3,116

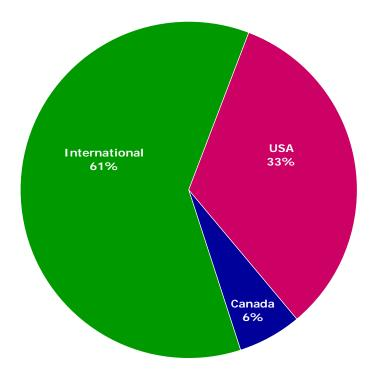
Source: Baker Hughes

### **Global OCTG market**



### 2007 OCTG apparent demand

Year 2004 = 100	2004	2005	2006	2007
OCTG market				
Operative consumption	100	113	125	136
% Change		13%	10%	8%
Apparent demand	100	117	134	130
% Change		17%	14%	(3%)



Source: Company data

## Operating results

Millions of US\$ (except ratios and per ADS amounts)	2005	2006	2007	6M08
Net sales	6,210	7,728	10,042	5,775
Tubes	5,128	6,827	8,553	4,725
Projects	790	454	876	640
Others	292	447	613	410
Operating income	1,946	2,792	2,957	1,535
EBITDA <sup>1</sup>	2,158	3,046	3,449	1,804
EBITDA margin	35%	39%	34%	31%
Net income <sup>2</sup>	1,278	1,945	1,924	1,461
Earnings per ADS	2.16	3.30	3.26	2.47
Net debt	183	2,095	2,970	1,445
Net debt / EBITDA	0.08	0.69	0.86	0.40 3
ROE	43%	44%	31%	33% ³

<sup>(1)</sup> EBITDA = Operating income plus depreciation and amortization.

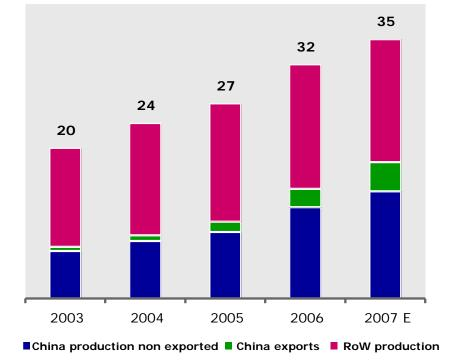
<sup>(2)</sup> Attributable to shareholders

<sup>(2)</sup> Annualized

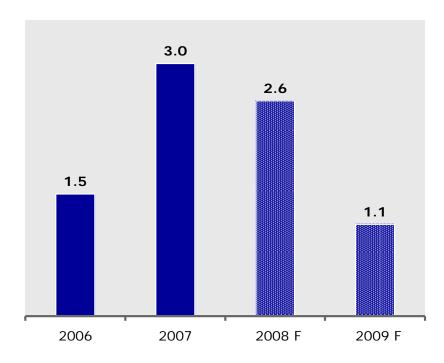
## China and the competitive environment



World and Chinese seamless pipe production (Mton)

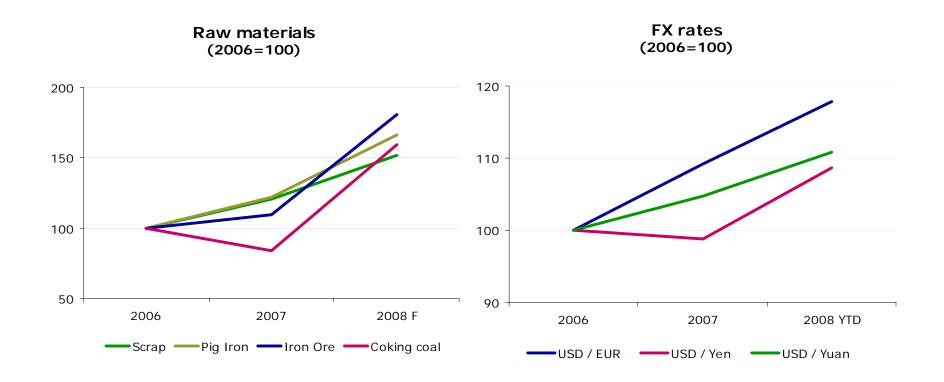


Chinese increase in seamless capacity (Mton)



## **Evolution of industry costs**



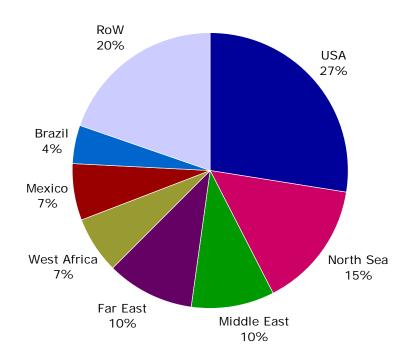


Note: FX rate for 2008 is YTD average Source: CRU and company data

## Expansion of offshore drilling fleet



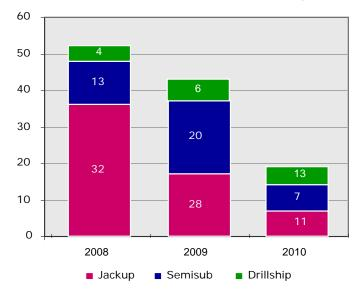
### Rigs by region (January 2008)



#### Source: Rig Logix

### 134 new rigs are scheduled to be delivered between 2008 and 2010

#### new-build scheduled delivery



#### Existing rigs as of Jan 2008

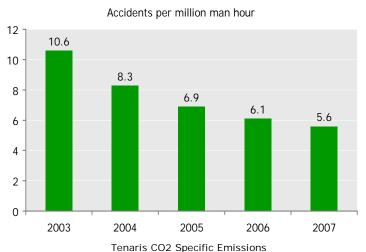
Jackup	417
Semisub	169
Drillship	38

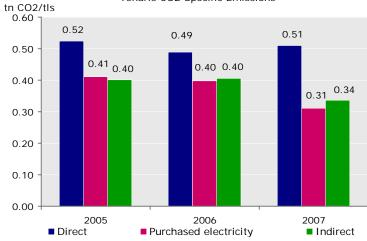
## Tenaris: unique global positioning



- Product and service differentiation
- Industrial presence in key markets
- Global industrial and commercial system
- Quality, health, safety and environment management
- Investing in research and development
- Focus on human resources

#### Safety and environmental indicators





Sector Approach IISI (International Iron & Steel Institute) methodology. www.worldsteel.org/

Investor Presentation Tenaris August 2008 16



Tubular Technologies. Innovative Services.